

Arista Zero Touch Provisioning

"From Zero to Hero, in 20 minutes"

Inside

Why is ZTP needed?

- Eighty percent of all downtime attributed to human error
- Manual configuration is slow and prone to error
- People and travel are expensive

Three simple steps:

Provides increased scale and performance for:

- Rack
- Connect
- Power-on

Cloud computing has rapidly evolved over the last few years. From humble origins rooted in virtualization and concepts of service-oriented architectures, it continues to emerge as a favored operational model of nextgeneration data center deployments. The business theory and cost savings of on-demand capacity models is sound. With virtualized hardware and operating systems production ready, what's the next step to creating a a fully automated data center environment?

The answer to this typically involves cost and complexity. While servers and applications have fully embraced the concepts of automation, sadly the network infrastructure, on which they all rely, is still mired in legacy technologies. Current methodology requires extensive hands-on provisioning and configuration by knowledgeable personnel, an expensive and untenable business model. In modern cloud infrastructure, network managers must be able to centralize provisioning and configuration roles to improve reliability, minimize bring-up costs, and contain the expenses of creating a cloud data center service. Whether you are looking to maximize the efficiency and reliability of your existing operations, or you are looking to take advantage of a cloud based infrastructure, fully automated provisioning is an essential capability.



What is Arista ZTP?

Simply stated, ZTP is used to configure a switch without user intervention. Built to fully leverage the power of Arista's Extensible Operating System (EOS), ZTP provides a flexible solution, provisioning the network infrastructure without requiring a network engineer present at install. A true 'must-have' feature to contain costs and increase reliability when deploying scalable clouds and data centers.

Simplify your installation process from hundreds of manual steps to three simple steps:

- Rack
- Connect
- · Power-on

A closer look at ZTP

While other vendors' solutions impose limitations on the auto provisioning of infrastructure devices, only Arista delivers a true zero-touch solution. ZTP should fulfill these fundamental design tenets:

- Requires no CLI interaction from the user
- Automates the provisioning of both the switch configuration and software image
- Supports multiple file transfer methods for fetching scripts, configuration files, and images
- Supports scripting for intelligent provisioning
- Can fetch configuration on all ports with a link (including the management port)
- Does not bridge packets when the switch is in the process of being ZTP initialized
- Provides unique switch identifiers to enable custom automation
- Allows the user to cancel ZTP via the CLI at any time, and/ or enable ZTP at every boot cycle

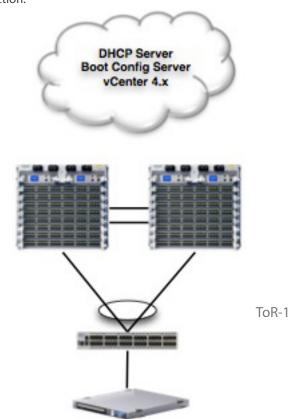
Under normal conditions Arista EOS is responsible for loading the "startup-config" file and populating its contents into the system database. When a "startupconfig" is not present, the switch starts the ZTP process to auto-configure the switch. ZTP is designed to provide the intelligence needed to allow the switch to boot with minimal disruption to the network.

Incomplete auto-configuration solutions can be disruptive to your network and its security posture. Bridging packets between switch ports before the switch is configured allows packets to traverse the network prior to security policies being configured. In addition the integrity of the network can be jeopardized due to unnecessary protocol churn burdening

the control plane with erroneous data. ZTP avoids this by initializing the switch to only use its ports to find and download the required software and configuration data.

A typical zero touch deployment

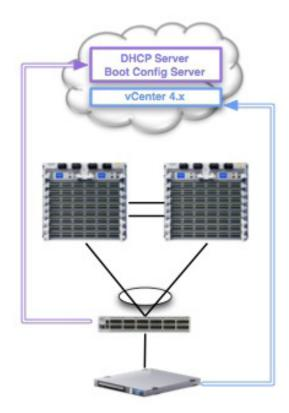
In this scenario a new rack is being deployed. A new rack with an Arista 7100 switch being used at the ToR and vmWare enabled servers connected via 10GbE interfaces. Using Arista's ZTP and VM-Tracer, the entire deployment can be automated, reducing the operational burden and speeding time to production.



Once the switch is racked, connected, and powered on, ZTP takes care of the rest.

As ToR-1 starts to boot the process of automatic provisioning begins. First all bridging and link layer protocols are disabled to minimize disruption caused by protocol churn. A DHCP discovery packet is sent and offer received providing ToR-1 with the required networking and boot configuration server information - this is set in DHCP Option 66 and 67.





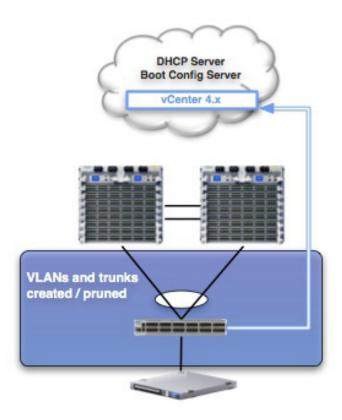
After the network stack is initialized, and an SVI created with the IP address specified in the DHCP response ToR-1 contacts the boot server specified in DHCP Option 67. ToR-1 downloads the appropriate start-up configuration or script based on the switch's unique identifier.

If the switch downloads a 'startup-config' file it loads that specific configuration. If the switch downloads a boot script it will execute this boot script which generally includes upgrading the EOS image, downloading extension packages, and dynamically building a startup-config file.

In addition to the network related information the configuration contains the required data to provision VM Tracer. VM Tracer enables the switch to establish connectivity with VMware vCenter and to collect information information on attached physical and virtual servers including the ability to automatically provision VLANs within specified ranges ondemand and automatically.

Once the switch is provisioned, it is time to bring up a vSphere 4.x enabled server. The server downloads the vSphere hypervisor from the bootp server, which could be resident on the ToR switch as well via Linux PXE boot extensions.

Once the switch has established connectivity with vCenter, the required VLANs can be dynamically autoprovisioned based on



the requirements of the attached virtual machines. With no user intervention, not only was the switch provisioned the attached vSphere based server's networking needs are met.

As data centers evolve from static networks to dynamic clouds, a new class of switches and extensible software is needed. Arista is the only vendor to fully embrace and enable zero touch provisioning, true network automation, and open and extensible operating systems - this eases the operational burdens of large VM farms and racks of physical servers at a scale not previously possible.

Its time to rack, connect and power on....



Santa Clara—Corporate Headquarters

5453 Great America Parkway, Santa Clara, CA 95054

Phone: +1-408-547-5500 Fax: +1-408-538-8920 Email: info@arista.com

Ireland—International Headquarters 3130 Atlantic Avenue Westpark Business Campus Shannon, Co. Clare Ireland

Vancouver—R&D Office 9200 Glenlyon Pkwy, Unit 300 Burnaby, British Columbia Canada V5J 5J8

San Francisco—R&D and Sales Office 1390

Market Street, Suite 800 San Francisco, CA 94102 India—R&D Office Global Tech Park, Tower A & B, 11th Floor Marathahalli Outer Ring Road Devarabeesanahalli Village, Varthur Hobli Bangalore, India 560103

Singapore—APAC Administrative Office 9 Temasek Boulevard #29-01, Suntec Tower Two Singapore 038989

Nashua—R&D Office 10 Tara Boulevard Nashua, NH 03062









Copyright © 2016 Arista Networks, Inc. All rights reserved. CloudVision, and EOS are registered trademarks and Arista Networks is a trademark of Arista Networks, Inc. All other company names are trademarks of their respective holders. Information in this document is subject to change without notice. Certain features may not yet be available. Arista Networks, Inc. assumes no responsibility for any errors that may appear in this document. 01/12